


WORKBOOK

Bay's on a Roll

Taking Care of Yourself at Home

SECTION 1: NEW VOCABULARY

Read the words below and say them out loud.





SECTION 2: WRITING SENTENCES

Copy the sentence provided onto the lines below.

Write a new sentence using one or two of the underlined words onto the lines below.

Ι.	You can <u>rip</u> and <u>fold</u> the <u>toilet paper</u> .
2.	Can Bay <u>flush</u> the toilet?




The <u>t</u>	toilet pa	aper is v	<u>white</u> .		 	
Don't	t come	into the	bathro	oom!	 	



SECTION 3: COMPREHENSION QUESTIONS


Select the correct answer/s for each of the comprehension questions below. Each question has one correct answer, unless stated otherwise.

1. What did Bay learn today?



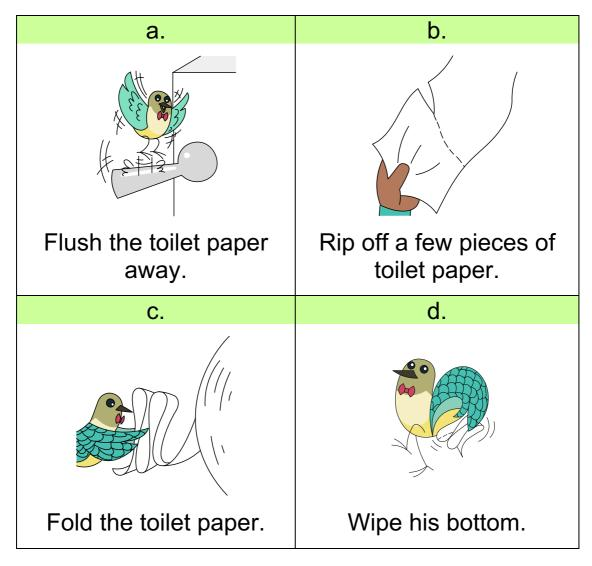


2. What can't Bay do?



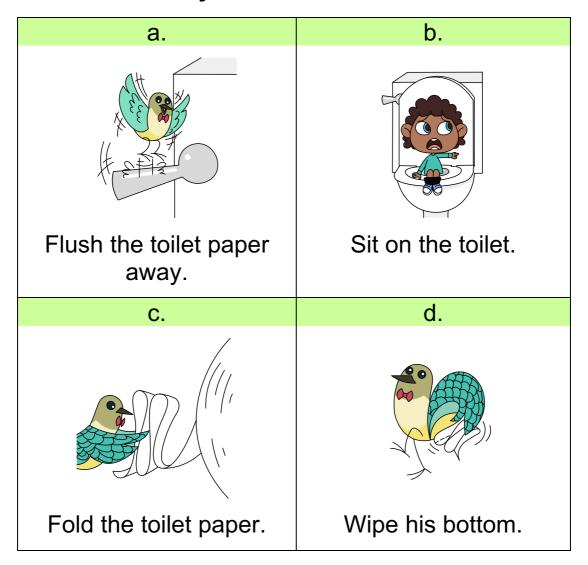


3. What should Bay do first?





4. What should Bay do *last*?



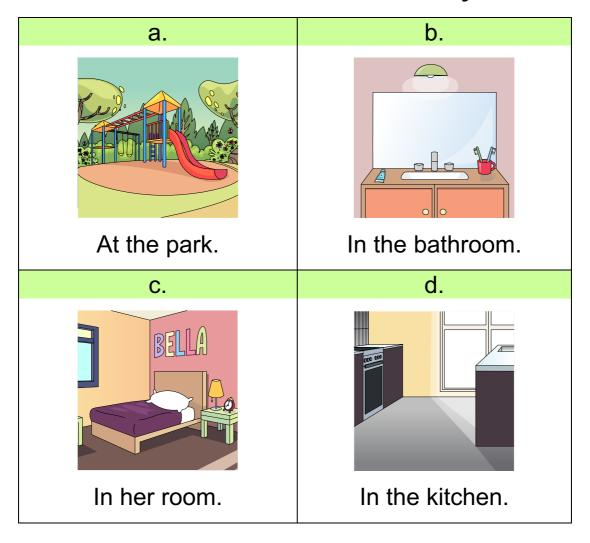


5. Who did Bay ask for help?

a.	b.
His mum.	His dad.
C.	d.
Pepe.	Bella.

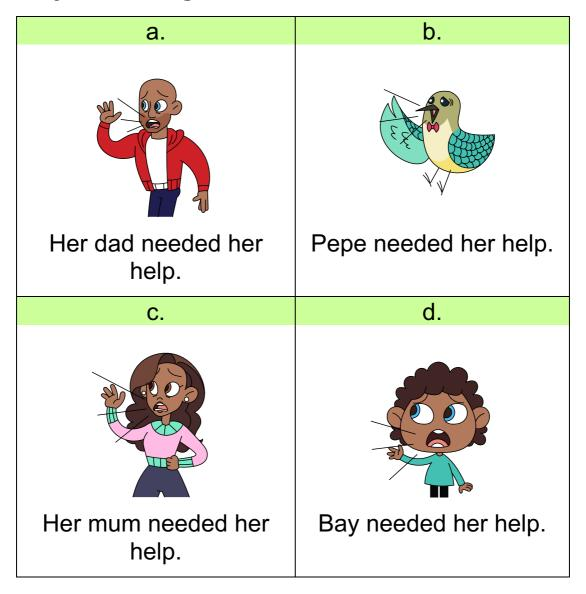


6. Where was Bella at the start of the story?






7. Why did Bella go to the bathroom?





8. Why will Bella leave the bathroom?





SECTION 4: KEY MESSAGE

We need to rip off a few pieces of toilet paper before we carefully wipe our bottoms.





COMPREHENSION ANSWERS

Bay's On a Roll

iking Care of Yourself at Home
What did Bay learn today? C. How to use toilet paper.
What couldn't Bay do? C. Use the toilet paper.
What should Bay do first? B. Rip off a few pieces of toilet paper.
What should Bay do last? A. Flush the toilet paper away.
Who did Bay ask for help? D. Bella.
D. Bella. Where was Bella at the start of the story?