

# WORKBOOK

### How is Bay Feeling?

Interacting With Others

#### SECTION 1: NEW VOCABULARY

#### Read the words below and say them out loud.

Angry	Cake	Frown
Glare	Slice	Worried



# SECTION 2: WRITING SENTENCES

Copy the sentence provided onto the lines below.

Write a new sentence using one or two of the underlined words onto the lines below.

1. Why did Bella eat my slice of cake?

2. Bay looked angry and had a frown on his face.



3. It is not nice to glare at people.


4. I feel so <u>worried</u> about Pepe!



# SECTION 3: COMPREHENSION QUESTIONS

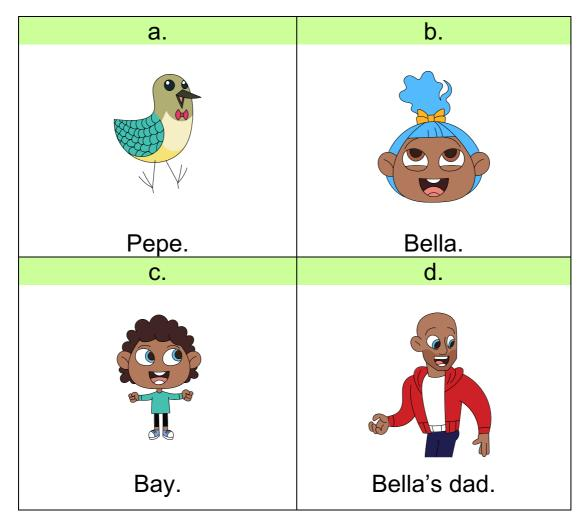
Select the correct answer/s for each of the comprehension questions below. Each question has one correct answer, unless stated otherwise.

# 1. What is the story called?






#### 2. Who ate the last slice of cake?





# 3. How was Bay feeling?



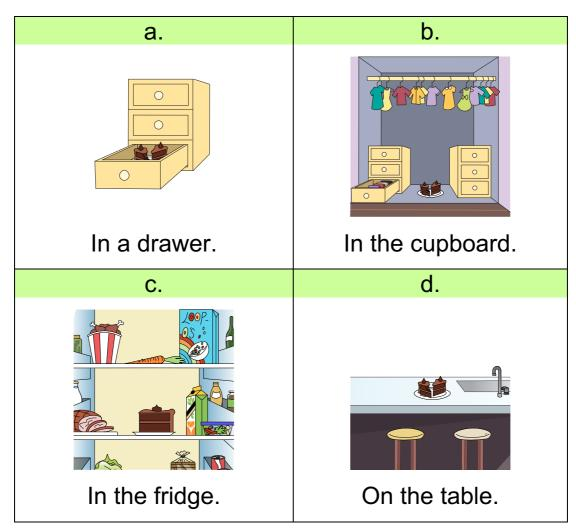


# 4. What did Bella do to help Bay feel better?

a.	b.	
Say sorry.	Eat more cake.	
C.	d.	
Do a silly dance.	Sing a song.	

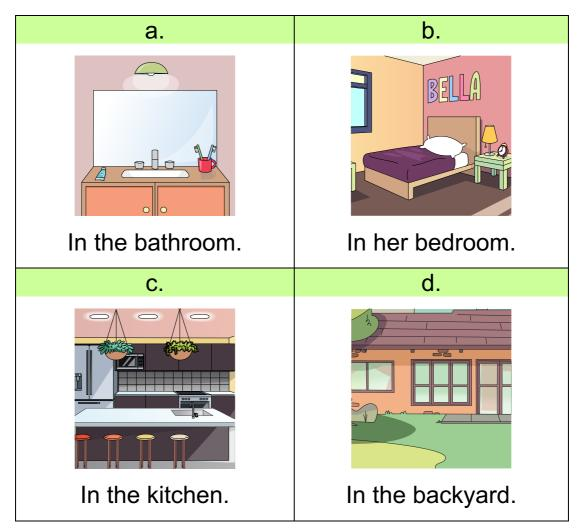


# 5. Where did Bella find the slice of cake?



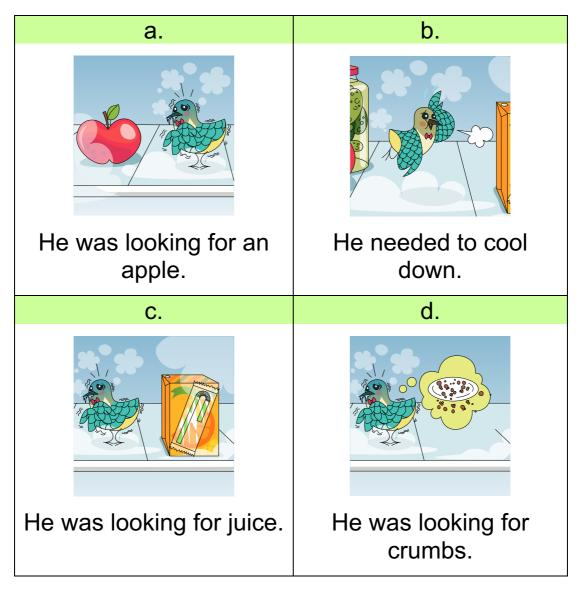


#### 6. Where was Bella at the start of the story?






#### 7. Why did Pepe go into the fridge?






## 8. Who might get an extra slice of cake next time?





# SECTION 4: KEY MESSAGE

We can often tell how people are feeling by looking at their facial expressions.





**COMPREHENSION ANSWERS** 

## How is Bay Feeling?

Interacting with Others

- 1. What is the story called? C. How is Bay feeling?
- 2. Who ate the last slice of cake? C. Bella.
- 3. How was Bay feeling? D. Angry.
- 4. What should Bella do to help Bay feel better? A. Say sorry.
- 5. Where did Bella find the slice of cake? C. In the fridge.
- 6. Where was Bella at the start of the story? C. In the kitchen.
- 7. Why did Pepe go into the fridge? D. He was looking for crumbs.
- 8. Who might get an extra slice of cake next time? B. Bay.